
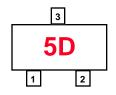
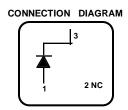


# Discrete POWER & Signal Technologies

## **MMBD914**







# **High Conductance Ultra Fast Diode**

Sourced from Process 1P. See 1N4148 for characteristics.

### **Absolute Maximum Ratings\***

TA = 25°C unless otherwise noted

Symbol	Parameter	Value	Units
W <sub>IV</sub>	Working Inverse Voltage	75	V
lo	Average Rectified Current	200	mA
I <sub>F</sub>	DC Forward Current	600	mA
İf	Recurrent Peak Forward Current	700	mA
İf(surge)	Peak Forward Surge Current Pulse width = 1.0 second Pulse width = 1.0 microsecond	1.0 2.0	A A
T <sub>stg</sub>	Storage Temperature Range	-55 to +150	°C
TJ	Operating Junction Temperature	150	°C

<sup>\*</sup>These ratings are limiting values above which the serviceability of any semiconductor device may be impaired.

NOTES:

1) These ratings are based on a maximum junction temperature of 150 degrees C.

2) These are steady state limits. The factory should be consulted on applications involving pulsed or low duty cycle operations.

### **Thermal Characteristics**

TA = 25°C unless otherwise noted

Symbol	Characteristic	Max	Units
		MMBD914*	
P <sub>D</sub>	Total Device Dissipation	350	mW
	Derate above 25°C	2.8	mW/°C
$R_{\theta JA}$	Thermal Resistance, Junction to Ambient	357	°C/W

<sup>\*</sup>Device mounted on glass epoxy PCB 1.6" X 1.6" X 0.06"; mounting pad for the collector lead min. 0.93 in2

# High Conductance Ultra Fast Diode (continued)

## **Electrical Characteristics**

TA = 25°C unless otherwise noted

Symbol	Parameter	Test Conditions	Min	Max	Units
B <sub>V</sub>	Breakdown Voltage	I <sub>R</sub> = 100 μA	100		V
		$I_R = 5.0 \mu\text{A}$	75		V
I <sub>R</sub>	Reverse Current	$V_R = 20 \text{ V}$		25	nA
		$V_R = 20 \text{ V}, T_A = 150^{\circ}\text{C}$		50	μΑ
		$V_R = 75 \text{ V}$		5.0	μA
V <sub>F</sub>	Forward Voltage	I <sub>F</sub> = 10 mA		1.0	V
C <sub>O</sub>	Diode Capacitance	$V_R = 0, f = 1.0 \text{ MHz}$		4.0	pF
T <sub>RR</sub>	Reverse Recovery Time	$I_F = 10 \text{ mA}, V_R = 6.0 \text{ V},$		4.0	nS
	·	$I_{RR} = 1.0 \text{ mA}, R_{L} = 100\Omega$			
V <sub>FM</sub>	Peak Forward Recovery Voltage	I <sub>F</sub> = 50 mA PEAK SQUARE WAVE		2.5	V
	]	PULSE WIDTH = 0.1 μS			
		5 kHz - 100 kHz REP RATE			